
# 136 SUMMIT AVENUE



# RETAIL SPACE AVAILABLE

136 Summit Avenue Jersey City, NJ 07304





### HIGHLIGHTS:

- Introducing The Summit, an amenity-rich luxury rental building nestled between Journal Square, Historic Downtown, and McGinley Square in Jersey
- The building features 99 stunning homes in spacious 2- and 3-bedroom layouts.
- Residents enjoy close proximity to the PATH train, allowing for an easy commute to Hoboken and Manhattan.
- The building is close to numerous restaurants, bars, cafes, and shops, and it has easy access to Lincoln Park and Liberty State Park. Journal Square is five minutes away by car and fifteen minutes via multiple bus lines.

### PACE VAILABLE:

- Space 1: 1874 SF
- Space 2: 1800 SF
- Space 3: 1085 SF

#### LOCATION:

- Bergen Hill Section
- McGinley Square Boarder
- Located between Clifton Place and Summit Ave

#### FRONTAGE:

- Space 1 50 FT
- Space 2 50 FT
- Space 3 25 FT

#### LEASE TYPE:

NNN

#### TERM:

• Negotiable

#### **ASKING RENT:**

• Upon Request



• Vanilla Box Delivery

















**MORE** INFORMATION 🔼 Bobby Antonicello Jr.

Bobby@gridrealestate.biz

(201) 300 - 6489





Licensed Real Estate Broker

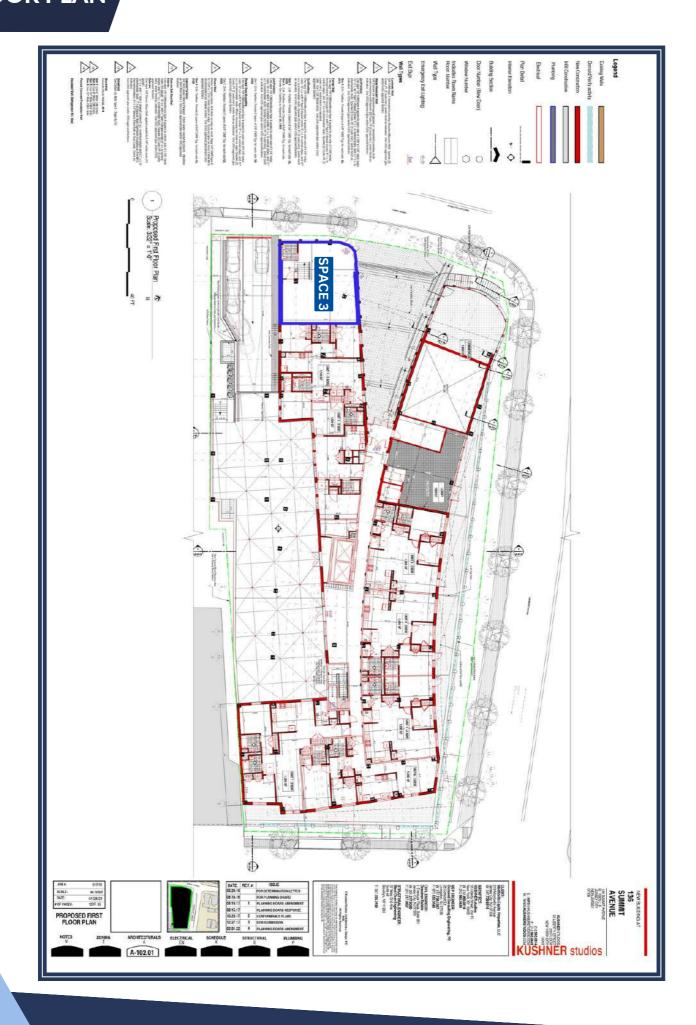




### **FLOOR PLAN**




### **FLOOR PLAN**




### SPACE 1









## SPACE 2







### **SPACE 3**





